

F00VC01345 Injector Valve Assembly Technical File



Mob/Whatsapp: +86 13410541523

Email: ruby@shumatt.com

© 2022 Shenzhen Shumatt Technology Co., Ltd

Tel: +8675523215133

Website: www.shumatt.com

F00VC01345 Injector Valve Assembly Technical File

Content

| 1.3,F00VC0 1.4.F00VC0 1.5.F00VC0 1.6.F00VC0 1.7.F00VC0 1.8.F00VC0 2.F00VC01345 In 2.1.F00VC0 | Injector Valve 1345 Injector V 1345 Injector V 1345 Injector V 1345 Injector V 1345 Injector V 1345 Injector V njector Valve As 1345 Injector V | e Assembly alve Assen | r's Basic II mbly's Ap mbly's Spi mbly's Qu mbly's Cu mbly's Pai mbly's Ma mbly's Ma chnical S mbly's Ins | nformation plication plication lecification is stomized cking List. arranty Instructure upport | onon | ion for Ir mension | njectors s Parame | eters | | 2 4 4 5 6 |
|---|---|--|--|--|--|--------------------------------------|-------------------------------|--|--------|-----------------------|
| 2,3.F00VC0 3.F00VC01345 V 3.1.F00VC0 3.2.F00VC0 3.3.F00VC0 3.4.F00VC0 3.5.F00VC0 | 1345 Valve Ass 1345 Valve ass 1345 Valve ass 1345 Valve Ass 1345 Valve Ass 1345 Valve Ass | embly Tecl s Purchase sembly Purembly's Ma embly's De embly's Sh embly's Le embly's Le | hnical Su and Deli rchase Pa ain Sales eclaration hipping W ad Time . | pport Ob very ayment To Market 1 Require days ime for D | erms erms erms area | Methods | f China's | Areas | | 8 8 8 8 |
| 5. Company Infor 5.1, Compan 5.2. Sales-m 6. Copyright Stat | mation mation ny Introduction en's Contact Int | s storage s 1 formation | standard. | 30000 | | | 50° | | | 10 11 11 |
| 6. Copyright Stat | ement | -\$100m | -930° | 410 | SIL. | 37 | S1,000 | 37,000 | 50,000 | 12 |
| 6. Copyright Stat | ement | UL SHERBAL UL SHERBAL UL SHERBAL | Z STATUSZZZZZZZZZZZZZZZZZZZZZZZZZZZZZZZZZZ | Shranki, | SHALIDAY Y | SHOWL. | Shipping (| SPARSON | SPANNI | 12 |
| | | LL ^{SHEDBAL} LL ^{SHEDBAL} LL ^{SHEDBAL} | SPERMIT SPERMIT | 2 Martinett, | SPAUDITY SPAUDITY | PARTIES. | SHOPPEL SHOPPEL SHOPPEL | SHEDING SHEDING | | |
| SHADON'S SHADON'S | SHEDRALL SHEDA | TT SPRING | SPECIAL SPECIA | SHOWING TO SHOW THE | SPAUDITY SPAUDITY | SHORE, | SHOPPY, | | | |
| SHADON'S | | | SPLEETE SPLEET | SHOWER, | SHARKE, SHARKE | SHOOK, SHOOK, SHOOK, SHOOK, | SHUDAY. | SPACE TO SPA | | |

Email: <u>ruby@shumatt.com</u> Website: <u>www.shumatt.com</u>

F00VC01345 Injector Valve Assembly Technical File

$\textbf{1.} \ F00VC01345 \ \textbf{Injector Valve Assembly's Introduction}$

1.1.F00VC01345 Injector Valve Assembly's Basic Information

| Title | China made brand new fuel injector valve assembly F00VC01345 |
|-------|--|
| SKU1 | G1L10F00VC01345/L10000B2BC01345 |

1.2.F00VC01345 Injector Valve Assembly's Application Information for Injectors

(1) F00VC01345 Injector Valve Assembly's Car Model Matching Information

| Injector Pa | rt Car | 0E | 0E | 0E | ainthal" stal | |
|--------------|--------|--------|--------|--------|---------------|------|
| Number | Number | Number | Number | Number | | |
| 0 445 110 25 | 1 | | | | | |

| SHURF | | Ci SHEDINI | | SHOUTHIT | SHELIFER | T SPECIFIE | | SHOWER C | Philippe (| SHEADE. | T SHEARS | pp ^e |
|----------------------|---------------|-----------------|--------------|---------------|-------------|---------------|---------------------|--|------------|-----------------------------------|----------|-----------------|
| sr ^{hijn®} | | (i SPESEDINI | i SPORT | | SHOWERT. | SHOWLY. | SHUMAT | SPANIET. | | | | |
| sh ^{jož} | | CI SPECIAL | | SHIME | SHREEL | SHURRY | SPEEDER! | SHADAY | SHUDAY | | | |
| si ^{NDD} | | SHIPTON. | 21/3.55577 | SUBSECTION | SUPPLIES. | SHOWEL. | SHOWER | SHUBBER | SHISHI | SHALINE. | SHEETER | |
| STANSON | | | SUPPLIED. | Eller Eller L | SHERRY | SMITTHEN, | SH ^{ROUNE} | SUPPLIED CL | SHIPPS | 81 ^A .505 ^A | SHADON. | |
| SHAME | SHAME. | | SPARINT | eligippi. | SHELLING. | STEATHERT | | | SHP2004. | | | |
| SHAUTOR | SUNDAL CLI | ANTINA. | SHADINI I | Marian. | SHEARING | SPERMIT | SPAIRST | STATES A | Shright. | SPRESSES. | | |
| SALANS | Strains. | | | | | | | | | | | |
| shi ^{lling} | | | SHEETHER. | SHILLING | SHOUSHI | SHOWELL L | SHOWER. | shipper. | | | | |
| shi ^{ght} | | SANDA. | SPECIAL. | SHEATH | SPREERIN | SHAMM | SHIPPE | S. P. S. | -SHADINE | | | |
| si ^{nggi} | SHAME. | SHIJING. | SHALINE. | SPREERY | SPREERIN | SHEET SHEET | SHEETS ST | Shipper | SHOW! | SPARTIN | | |
| SH ^{AJIM} | SHAME. | C. SHAME | STANTAGE T | Ship apper | Zilghighir. | SHEALEST. | SUBSTRUCT. | SUPPLIED. | SHIRE | SHILLING. | SHEDINE. | 41g |
| | orr | (1)(i) | | | | Teggs. | i mili | · | | 1 | Peters P | ď. |

Mob/Whatsapp: +86 13410541523 Tel: +8675523215133 Email: ruby@shumatt.com Website: www.shumatt.com



(2) F00VC01345 Injector Valve Assembly's Application for Injectors' Part Number

| Injector Series | Injector Part | System | Re-manufactured | System | Universal | System | Universal | System | Universal |
|----------------------|---------------|----------|-----------------|----------|--------------|-------------------|-----------|------------|-----------|
| | Number | Pressure | Part Number | Pressure | Number | Pressure | Number | Pressure | Number |
| CRI2.1 (1600 BAR) | 0 445 110 251 | 1600 | 0 986 435 125 | 1600 | Stranger Sty | Market Shipping . | | Style C | |

Mob/Whatsapp: +86 13410541523 Tel: +8675523215133

Website : <u>www.shumatt.com</u> Email: ruby@shumatt.com

(3) F00VC01345 Injector Assembly Part Number Common Writing

F00VC01345, F00VC01345, F 00V C01 345, F 00V C01 345, F00V C01 345, F00V C01 345, F00VC01 345, F00VC01345, F 00VC01345, F 00VC01345, F 00VC01345, F 00VC01345, F00VC01345, F00VC0125, F

1.3.F00VC01345 Injector Valve Assembly's Specifications and Dimensions Parameters

Valve Assembly Size: 13 cm*2 cm *2 cm
Valve Assembly Box Size: 14 cm *3 cm *3 cm
Valve Assembly Packing Size: 31 cm *12 cm

Valve Assembly Net Weight: 0.03kg
Valve Assembly Gross Weight: 0.03kg

Valve Assembly Quality: China Made Brand New Injector Valve Assembly

Valve Assembly MOQ: 4 PCS

1.4.F00VC01345 Injector Valve Assembly's Quality Control

(1) Valve Assembly Testing

All parts of the injector valve assembly are subjected to precision testing, high temperature testing, low temperature testing, withstand pressure testing, leakage testing, durability testing, and various working conditions testing.

-25°

000

(2) Injector Valve Assembly Inspection

The factory inspection of the injector valve assembly is undergone full inspection, random inspection, and batch inspection three inspections. Different brands of test benches are used to test the same injector valve assembly for a total of no less than three times for factory inspection, and the fuel injector installation testing environment are progressed in dust-free workshop.

(3) Injector Valve Assembly Installation

When matching the valve cap and valve steam, Shumatt strictly complies with the standard of valve cap and valve stem clearance technical indicators to ensure that each valve assembly meets the factory standards and use standards.

1.5.F00VC01345 Injector Valve Assembly's Customized Service

(1) Valve Assembly's Customized Service: Meet the customized needs of OEM manufacturers for shell lettering, logo engraving, injector internal packaging, injector external packaging and labels customized, etc.

| * 000 * 000 * 000 * 000 | disposition publication public | 14.50 |
|------------------------------------|--|-----------------------------|
| 31 | 20 | |
| 4 | | |
| Ø : | 37 ² | |
| 4 | | |
| * | 3,2 | gn gn gn gn |
| Valve Cap Color Customized 1000 | Valve Cap Color Customized 1000 | a a a a |
| pieces (White color is optional) | pieces (Purpie and red color are | Valve Cap Groove Customized |
| preces (Winter color is optional) | optional) | a. a. a. a. |
| 4 | 18 = - 18 | C |
| 51 | 74.20° | |
| 1000 | | |
| | J. 1985. | |
| a | X | |
| Valve Cap Lettering Valve Cap logo | Sec. Oliver March Oliver 1784 | The second second second |
| Engraving Valve Cap QR Code | valve Assembly Box (Square is | Valve Assembly Box |
| Engraving | optional) | (Cylindrical is optional) |
| | | |

Email: <u>ruby@shumatt.com</u> Website: <u>www.shumatt.com</u>





(2) Valve Assembly's Customized Service Requirements:

Customized valve assembly box are no less than 100 pieces.

Customized valve assembly groove no less than 100 pieces.

The purchased of customized valve assembly are no less than 1000 pieces.

The purchased of customized valve cap engraving contents are no less than 1000 pieces.

The purchased of customized valve colors are no less than between 1000 -10000 pieces.

Customized products involve the need of specify logo, the OEM manufacturer needs to provide trademark authorization and the sample of logo image file.

▲ Once the customized injector valve assembly is sold, it can not be returned or exchanged if there is no quality problems.

1.6.F00VC01345 Injector Valve Assembly's Packing List

(1) Valve Assembly's spare parts list

| | Assembly's spare parts list | | |
|------------------|--|---|--|
| Serial Number | 1 | 2 01 01 | 3 91 91 |
| amage | opfi humott | 5/8 ³⁵⁷ | err an |
| and the series | art r | all sur sur shift | er at |
| Name | Injector Valve Assembly | Valve Assembly Anti-rust | Valve Assembly Box(Square |
| 10000 | entil antil antil | Paper | is optional) |
| Description | Valve Assembly Part Number F00VC01345 | Prevent the valve assembly from rusting | Protect the valve assembly from being damaged by colliding |
| Serial Number | 4 | 2 2 2444. 2444. | 844. 844. 844. 84 |
| STANDARD STAND | DATE TO SET | | A CHESTALL CHESTALL CHESTALL CHE |
| Shripped Shri | | | NA PERMALA PERMALA PERMALA |
| Name | Valve Assembly Box (Cylindrical is optional) | VCI Anti-rust Bag | OFF LEADING LONDON LONDON CO. |
| Description | Protect the valve assembly from being damaged by colliding | Prevent the valve assembly from rusting | |

Minors are prohibited from using the injector valve assembly, valve assembly anti-rust paper, valve assembly box, and VCI anti-rust bag to avoid personal injury.

The valve assembly box is recyclable and can be reused.

VCI anti-rust bag is non-degradable material, please dispose of it properly after use.

1.7.F00VC01345 Injector Valve Assembly's Warranty Instructions

(1) . Valve Assembly Warranty Conditions and Instructions

It is necessary to provide pictures, videos, or test reports detected by the injector valve assembly inspection equipment when the valve assembly is abnormal during use as evidence to feed back to the

Mob/Whatsapp: +86 13410541523 Tel: +8675523215133

Email: ruby@shumatt.com Website: www.shumatt.com



4300

Shenzhen Shumatt Technology Co., Ltd

salesman.

Abnormal conditions are properly explained such as: 1. Smoke, 2. Engine shake, 3. Difficulty starting the engine, 4. Engine noise, 5. oil leakage etc.

(2) . Valve Assembly Warranty Coverage

Within 15 days after customer receives the F00VC01345 injector valve assembly, if there is a performance failure and the product has no appearance damage, customer can choose to replace it or repair ر أنكور أنكور

Je55 1

If the F00VC01345 injector valve assembly has performance problems during the warranty period (3 months), and it is confirmed that it is product's problems after testing, you can contact our salesmen to replace the same model or a reworked product with the same performance for free;

If the injector house has obvious scratches, it can only be repaired and it will be returned as it is if the product is confirmed to be fault-free. THE PARTY SHEET THE PARTY.

(3) . Injector Valve Assembly Out of Warranty Coverage The warranty period has expired.

Injector valve assembly failure caused by high temperature, high pressure, humidity, rain and snow, saline-alkali land, earthquake, and used in abnormal environment.

Injector valve assembly damage caused by man-made reasons (throwing, strong magnetic field AND TOPPER AND DEFE magnetization, set fire). 1.500 Park

Injector valve assembly failure or injector damage caused by non-injector design, technology, manufacturing, quality and other issues.

Injector valve assembly failure due to system pressure exceeding system approved pressure.

Injector valve assembly failure caused by system voltage exceeding approved voltage.

Injector valve assembly failure caused by impurities (water, lead, aluminum powder, iron powder, sulfide) in the system fuel exceeding the standard requirements.

Injector valve assembly failure caused by not installing according to the tightening torque specified in the vehicle engine maintenance manual (the tightening torque is too large or too small).

Injector valve assembly failure caused by not following the installation angle specified in the injector maintenance manual.

Injector valve assembly failure caused by not following the cleaning requirements specified in the injector maintenance manual.

Injector valve assembly failure caused by failure to replace consumable parts as specified in the injector maintenance manual.

1.8.F00VC01345 Injector Valve Assembly's Manufacturer

Injector Valve Assembly's Manufacturer: Shenzhen Shumatt Technology Co.,Ltd

2.F00VC01345 Injector Valve Assembly Technical Support

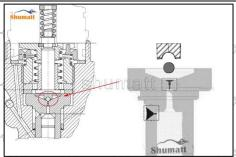
2.1.F00VC01345 Injector Valve Assembly's Installation Precautions

- make the stains, dust, rust-proof oil oxides, paraffin base, naphthenic base, intermediate base, salt, lead naphthenate, zinc naphthenate, sodium patrologies and soldies. Clean the injector valve assembly in an ultrasonic cleaner for 3-5 minutes before installation, so as to calcium petroleum sulfonate, tallow diamine trioleate, rosin amine on the surface of the valve assembly fall off. The The The The -d0 ar Ch
 - Use compressed air to clean the cleaning fluid attached to the surface of the valve assembly after cleaning, and clean it up to the standard of use, as below
- (3) When installing the valve stem, make sure that the valve stem and the bonnet must ensure that the valve stem can move smoothly in it. as below


Mob/Whatsapp: +86 13410541523 Tel: +8675523215133

Email: ruby@shumatt.com Website: www.shumatt.com





(4) When installing the valve stem, make sure that the valve stem and the bonnet must ensure that the valve stem can move smoothly in it. as below




If the injector steel ball and the ball seat are not installed in accordance with the standard, it may cause serious damage to the injector valve assembly

2.2.F00VC01345 Injector Valve Assembly Replacement Conditions

(1) Valve Cap

Under the microscope, magnify 20 times to check that the oil inlet hole of the valve cap and the oil return hole of the bonnet are not worn, grooved, scratched, damaged, rusted or dented.



▲ The wear of the top oil return hole causes the oil return to be too large and the leaking injector cannot inject oil

▲ The side inlet hole is blocked causing the injector to establish the pressure chamber and the injector to function normally

Mob/Whatsapp: +86 13410541523 Tel: +8675523215133

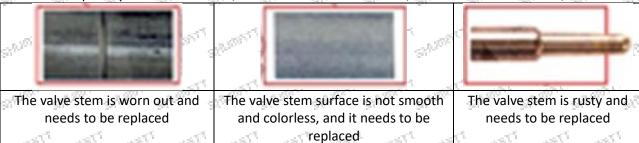
Email: <u>ruby@shumatt.com</u> Website: <u>www.shumatt.com</u>



▲ Wear of the cap cavity can cause the injector to work properly when the injector is badly delayed.

(2) Valve Rod

Microscope amplification 20 times, check the valve rod for wear, not smooth surface color, rust



▲ The excessive clearance between the stem wear and the housing and between the cap causes an injector delay

▲ The valve stem lag will cause the injector to start the solenoid to start, and the oil needle can not return quickly after the nozzle is opened

▲ Check the injector components before replacing the injector valve assembly according following the injector service manual to avoid further damage to the injector valve assembly.

2.3.F00VC01345 Valve assembly Technical Support Obtaining Methods

- (1) Valve Assembly Technical File, visit http://shumatt.com to get the technical file
- (2) Injector Technical Videos

Facebook: Visit https://www.facebook.com/hison.li constantly follow can get more information.

YouTube: https://www.youtube.com/channel/UCByvYBx7VjV mAfxh Hu-aw to get the technical videos, constantly follow can get more information.

Shumatt: Visit http://shumatt.com to get the technical videos.

(3) Valve Assembly Information Query Software

TruckBook Parts EPC APP, Android/Apple App Store download and install, visit http://shumatt.com to get the download and installation tutorial

(4) Search The valve assembly test data through TruckBook Parts EPC APP.

3.F00VC01345 Valve Assembly's Purchase and Delivery.

3.1.F00VC01345 Valve Assembly Purchase Payment Terms

Payment Terms: T/T, PayPal, Alipay, WeChat

Please contact our salesmen for specific payment information.

3.2.F00VC01345 Valve assembly's Main Sales Market.

Valve assembly main sales markets: Asia, Europe, North America, South America, Africa etc.

3.3.F00VC01345 Valve assembly's Declaration Requirements

Shumatt can assist customers to provide the following documents for import customs clearance: contract, invoice, packing list, bill of lading, insurance policy, certificate of origin, etc.

3.4.F00VC01345 Valve Assembly's Shipping Ways

Destination in China areas: SF Express, Debon Express, the corresponding logistics company can be provided according to customer requirements in special cases.

Destinations out of China's areas: DHL, UPS, FedEx, TNT air, ocean or other shipping methods required by customers.

3.5.F00VC01345 Valve Assembly's Lead Time

Lead time: Send out within 3 – 7 working days after receiving payment (Except for special products and special cases).

Mob/Whatsapp: +86 13410541523 Tel: +8675523215133

Email: ruby@shumatt.com Website: www.shumatt.com



3.6.F00VC01345 Valve Assembly's Logistics Time for Destination Out of China's Areas

DHL Logistics Time:

| Country or Region of Departure | Hong Kong, China | Other Countries or Regions of Asia | Australia and New Zealand | Europe | America | Other Countries |
|-----------------------------------|---------------------|---------------------------------------|------------------------------|--------|-----------|--------------------|
| China's Mainland | 7 Days | 7 Days | 8 Days | 8 Days | 8-12 Days | 7-10 Days |

UPS Logistics Time: Country or Region of Departure: China's Mainland

| Country of Destination | Estimated Arrival Time | Country of Destination | Estimated Arrival Time | Country of Destination | Estimated Arrival Time |
|---------------------------|---------------------------|------------------------|---------------------------|------------------------|---------------------------|
| Japan | 3 Days | UK | 5-7 Days | Egypt | 5-7 Days |
| Turkey | 5-7 Days | Singapore | 3 Days | Switzerland | 5-7 Days |
| Bahrain | 5-7 Days | Latvia | 7-10 Days | New Zealand | 7-10 Days |
| Sri Lanka | 5-7 Days | Thailand | 3 Days | Austria | 5-7 Days |
| Romania | 5-7 Days | Vietnam | 3-5 Days | Estonia | 5-7 Days |
| Malaysia | 3-5 Days | Israel | 5-7 Days | Mexico | 7-10 Days |
| France | 5-7 Days | America | 5-7 Days | United Arab Emirates | 5-7 Days |
| Italy | 5-7 Days | Netherlands | 5-7 Days | Bengal | 7-10 Days |
| Lebanon | 5-7 Days | Philippine | 3-5 Days | Greece 3 | 7-10 Days |
| South Korea | 3 Days | Spain | 5-7 Days | Myanmar | 5-7 Days |
| Canada | 5-7 Days | Germany | 5-7 Days | Saudi Arabia | 7-10 Days |
| Portugal | 5-7 Days | Australia | 5-7 Days | South Africa | 7-10 Days |
| Denmark | 5-7 Days | Belgium | 5-7 Days | Ukraine | 7-10 Days |
| India | 7-10 Days | Qatar | 7-10 Days | Poland | 5-7 Days |
| Indonesia Kuwait | 3-5 Days 7-10 Days | Morocco | 7-10 Days | Pakistan | 7-10 Days |

The logistics time is for reference only, subjects are according to the actual arrival.

3.7.F00VC01345 Valve Assembly's Packing

Domestic express packaging: Usually wrapped in waterproof scotch tape, such as picture No.2.

International express packaging: Wrapped with waterproof yellow tape After wrapping the black protective film, such as picture No. 3.

Pallet Shipping: Use fumigation free and recycling trays that meet export requirements, and use white wrapping protective film to wrap and bind with cable ties for the outside, such as picture No. 4, Also, the products can be packaged according to customers' requirements.

The packing tray is made of plastic and can be recycled.

▲ Transparent tape, yellow tape, black wrapping protective film, white wrapping protective film are non-degradable materials, please dispose of them properly.

▲ Minors are prohibited from using transparent tape, yellow tape, black wrapping protective film, and white wrapping protective film to avoid personal injury.


Mob/Whatsapp: +86 13410541523 Tel: +8675523215133 Email: ruby@shumatt.com

© 2022 Shenzhen Shumatt Technology Co., Ltd

9 / 13

Website: www.shumatt.com





Pic No.1

Domestic express packaging:

Wrapped by Transparent tape



International express packaging:
Wrapped with yellow tape after wrapping black protective film



Pic No.3

Pallet Shipping: Use pallet that meet export requirements, and use white wrapping protective film to wrap and bind with cable ties

4.F00VC01345 Valve Assembly's Storage Standard

(1) Choose a suitable storage place

The warehouse and cargo yard where the fuel injector is stored should be kept clean and dry, and away from the factory buildings that generate harmful gases and dust; do not mix with acid, alkali, salt and other substances; the storage place should have a good drainage system; the cargo yard should be flattened with gravel or furnace ash etc. to enhance the water permeability of the surface layer to keep the reservoir area dry.

(2) Strict requirements of warehousing

Strict inspections should be carried out when the fuel injectors are put into storage, the surface cleaning work should be done well to remove water traces, oil stains, ash and other dirt, remove the rust and do antirust treatment in time. Packaged injectors must be protected from damage.

(3) Keep the warehouse dry and preventing moisture

The relative humidity is usually below 70% for the fuel injectors placed in the room, and the corrosion of the fuel injectors is significantly reduced.

Injectors must be stored in the warehouse, and they are forbidden to store in the same warehouse with commodities with high water content.

(4) Stack Properly

After the injector is exposed to rain, the corrosion rate will increase significantly. The purpose of sealing

Mob/Whatsapp: +86 13410541523 Tel: +8675523215133
Email: ruby@shumatt.com Website: www.shumatt.com

Email: ruby@shumatt.com
© 2022 Shenzhen Shumatt Technology Co., Ltd



is to isolate the injector from rainwater and humid air, so the warehouse window should be checked in time to avoid rainwater entering the warehouse

If the fuel injector package is damaged, it should be repaired or replaced; when the package is damp, the packaging material should be dried; if the original anti-corrosion and oil applied at the factory is found to be damaged or dried up, it should be cleaned and re-applied oil in time.

It is forbidden to leave the injector exposed in the air for a long time.

It is forbidden to store acid, alkali, salt and other substances together with the injector.

The unpacked fuel injector must be rust-proof during secondary storage.

5. Company Information



5.1. Company Introduction

Chinese Name: 深圳市舒马特科技有限公司

English Name: Shenzhen Shumatt Technology Co., Ltd

Mob Phone/WeChat: +86-13410541523

HK Telephone: +852-67653519
Telephone: +86-755-23215133
Email: ruby@shumatt.com
Website: www.shumatt.net

Shenzhen Office: 11-12, Floor 14, Building 13, Qinchengda Building, Exit A, Honglang North Subway Station,

Bao'an District, Shenzhen, China's Mainland

Shenzhen Office: Room 428-430, Building B, Huafeng Zhigu Technology Industrial Park, Exit B, Fuyong Metro

Station, Bao'an District, Shenzhen, China's Mainland

Hong Kong Office: Jianfa Street Industrial Zone, Tuen Mun, New Territories, Hong Kong, China

After-sales Service Address: Please contact our salesmen to obtain and provide the corresponding product maintenance reasons (Reference: 1.7.F00VC01345 Injector Valve Assembly's Warranty Instructions)

5.2. Sales-men's Contact Information

| No. | Name | WeChat/ WhatsApp | Email | Facebook | YouTube |
|-----|---------|------------------|---------------------|-------------|-----------------|
| 1 | Ruby | +86-13410541523 | ruby@shumatt.com | Hison Li | Hison Li |
| 2 | √l√y | +86-18025309821 | sales@shumatt.com | Ivy Shumatt | Shumatt IVY |
| 3 | Rebecca | +86-18025349821 | sales01@shumatt.com | Rebecca | SHUMATT Rebecca |

Mob/Whatsapp: +86 13410541523 Tel: +8675523215133
Email: ruby@shumatt.com Website: www.shumatt.com




| | | | | SHUMATT | |
|----|---------------------------------|------------------|---------------------|-----------------|---------------------------------|
| 4 | Janny | +86-18028749821 | sales02@shumatt.com | Janny shumatt | Janny Shumatt |
| 5 | Sam | +86-13316859821 | Sales8@shumatt.com | Shumatt Sam | Sam Shumatt |
| 6 | Natalie | +86- 18938945856 | sales15@shumatt.com | Shumatt Natalie | Lin Natalie |
| 7 | Ada | +86-1342286353 | sales5@shumatt.com | Shumatt Ada | Ada Shumatt |
| 8 | Hison Li | +86-18318811871 | web@shumatt.com | Hison Li | Hison Li |
| 9 | Mecca | +86-18938948618 | sales11@shumatt.com | Shumatt Mecca | Shumatt Mecca |
| 10 | Eric | +86 18319033618 | sales3@shumatt.com | States States | 89 ₀ 89 ₀ |
| 11 | Wayne (Joaquín en español) | +86-13316959821 | wayne@shumatt.com | shumattwayne | Wayne Shumatt |
| 12 | Sylvia | +86 18312499884 | sales6@shumatt.com | 1000 | The second second |

Visit http://shumatt.com to obtain the latest information of sales-men

PS: Shumatt's sales-men's emails are all end with @shumatt.com

6. Copyright Statement

The copyright of any contents "FOOVCO1345 valve assembly technical file" (including but not limited to parameters, data, text, charts, images, sounds or videos, etc.) provided in "FOOVCO1345 Valve assembly Technical File" belong to Shenzhen Shumatt Technology Co., Ltd. Without the prior written permission of Shenzhen Shumatt Technology Co., Ltd., you are not allowed to modify any contents in "FOOVCO1345 Valve assembly Technical File" in any way. At the same time, any conditions to spread, re-post, display the contents of "FOOVCO1345 Valve assembly Technical File" should indicate that the cited article is from Shenzhen Shumatt Technology Co., Ltd., Any actions failure to follow above conditions to use "FOOVCO1345 Valve assembly Technical File" will violate the "Copyright Law of the People's Republic of China" and other laws and regulations and the provisions of relevant international conventions.



Mob/Whatsapp: +86 13410541523 Tel: +8675523215133
Email: ruby@shumatt.com Website: www.shumatt.com